




Install Base Shoe, Exterior Gasket & Setting Block



Install Glass & Set Shims Using ACH1K Install & Removal Tool Kit



Apply Cladding & Roll-In Interior Gasket to Finish Install







## EXPERIENCE AND INNOVATION



### **Aluminum Base Shoes**



A1M SERIES 1/2" - 9/16" (12 - 13.52 mm) Glass Railing Base Shoe



A3M SERIES 11/16" (17.52 mm) Glass Railing Base Shoe



**A5M SERIES** 13/16" (21.52 mm) Glass Railing Base Shoe

### **Achieve Shims & One Seal Gasket**



ACH1K FHC Achieve Installation and Removal Tool Kit



ACH2G FHC Achieve Glass Rail Shim Set For 1/2" to 3/4" Glass

ACH3G FHC Achieve Glass Rail Shim Set For 13/16" Glass

FHC Innovative "One Seal" 1SGA Series Gasket Makes Installations Easy. Installers "Can Pre-Load Gasket Before Setting Glass and Use the Same Gasket on the Inside to Finish Installation.



FHC One Seal Base Shoe Gasket 250' and 500' Rolls

# **Professional Grade Cap Rails & End Caps**









Visit FHC-USA.COM for More Options

### **Professional Grade Hand Rails & Brackets**











Visit FHC-USA.COM for More Options

#### **EXPERIENCE AND INNOVATION**

