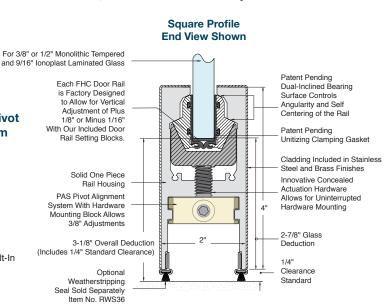


- FHC American Manufacturing
- Patent Pending UNITIZING GASKET / **Dual-Inclined Control Surfaces**
- · Easiest and Fastest Rail to Install in the Industry
- New Modern Crisp Corner Design
- For 3/8", 1/2", 5/8" or 3/4" Monolithic Tempered and 9/16", 11/16" or 13/16" Laminated Tempered Glass
- · Class 1 Anodizing UV Stable Finishes That Will Not Fade
- Increased Glass Bite Improves **Holding Strength and Aesthetics**
- Solid One Piece Aluminum Housing
- · State of the Art Solid Forged Brass Plated **End Caps With Premium Finishes**
- New Innovative Anti-Clamshell Pad End Cap
- Available With or Without Lock
- · Available In a Wide Range of Architectural Finishes

60 Degree A.D.A Compliant Tapered Top Edge New Modern New Improved Pivot Crisp Corner **Alignment System** Design "PAS" Included With Each Rail **R4T MODEL** New Innovative Built-In **R4S MODEL** Anti-Clamshell Pad THE GLAZING SUPPLY COMPANY

EXPERIENCE AND INNOVATION

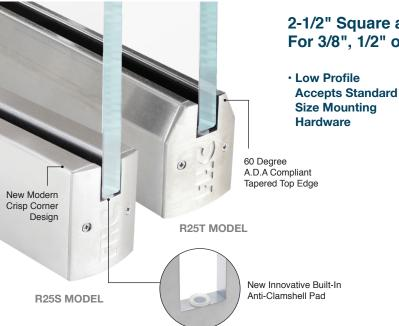
4" Square and Tapered Door Rails For 3/8, 1/2" or 9/16" Tempered Glass



4361 Firestone Blvd. South Gate, CA 90280 Toll Free: (888) 295-4531 | Fax: 323 336-8307 | Web: fhc-usa.com

SECTION

08 4210



2-1/2" Square and Tapered Low Profile Door Rails For 3/8", 1/2" or 9/16" Tempered Glass

For 3/8" or 1/2' Monolithic Tempered and 9/16" Ionoplast Laminated Glass

Each FHC Door Rail is Factory Designed to Allow for Vertical Adjustment of Plus 1/16" or Minus 1/16" With Our Included Door Rail Setting Blocks.

Solid One Piece Rail Housing

Optional

Weatherstripping

Seal Sold Separately

Cladding Included in Stainless Steel and 2-1/2" Brass Finishes 2-1/4" Overall Deduction (Includes 3/8" Standard 1-7/8" Glass Clearance)

Tapered Profile

End View Shown

Deduction Clearance

Patent Pending

Patent Pending

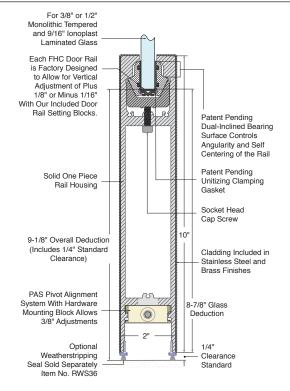
Unitizing Clamping

Dual-Inclined Bearing Surface Controls

Angularity and Self Centering of the Rail

FHC Low Profile Rails are Factory Prepped Directly to Door Rail Web







2-1/2" Low Profile and 4" Door Patch 9-1/2" Rails for 3/8", 1/2" or 9/16" **Tempered Glass**

Visit **fhc-usa.com** to see our full line of Architectural **Hardware**

PRODUCT INFO/SPECIFICATIONS:

- CSI Format Specifications are Available for Download
- End Caps are Included with Every Door Rail
- Door Rails With Locks are Supplied Prepped and Installed, Keyed Cylinders, and Thumbturns are Sold Separately
- FHC Follows GANA Guidelines for Maximum Door Height and Widths. Reference the FHC HERC-DOOR® Sizing Guidelines.



For Technical Support Call Toll Free at

(888) 295-4531