# FHC ALUMINUM® **Luxe™ Series**









- » Elegant Clad Aluminum Construction
- » Optional Pre-Glazed Doors Available Upon Request for 1/4" Monolithic Tempered or 1" Insulated Tempered Glass
- » Narrow, Medium, and Wide Stiles to Choose From
- » Door Sizes Up to 48" Wide by 108" Tall
- » Fast Lead Times
- » Designed, Engineered, and Manufactured by FHC
- » Available in Many Standard Architectural **Finishes**
- » In-House Custom Powder Coat Finish Available Upon Request



### FHC Aluminum<sup>®</sup> Luxe<sup>™</sup> Series Cladded Full Framed Doors

Introducing the FHC Luxe™ Series Cladded Full Frame Doors, exquisitely designed with elegant clad aluminum construction. Available in a range of standard Architectural Finishes, these doors offer optional pre-glazed options and a choice of Narrow, Medium, and Wide Stiles. With sizes up to 48" wide by 108" tall, they fit seamlessly into any architectural design. Fast lead times ensure prompt delivery, and with in-house custom powder coat finish available, personalization is effortless. Designed, engineered, and manufactured by FHC, these doors combine aesthetics, durability, and craftsmanship in one exceptional package. Elevate your space with the FHC Luxe™ Series Cladded Full Frame Doors, where style meets functionality.



The Glazing **Supply Company** 

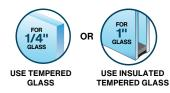
**EXPERIENCE AND INNOVATION** 



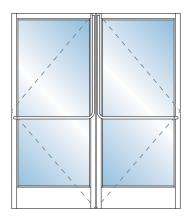
2323 Firestone Blvd. South Gate, CA 90280 Toll Free (888) 295-4531 | Fax (323) 336-8307 email fhcaluminum@fhc-usa.com **FHC-USA.COM** 

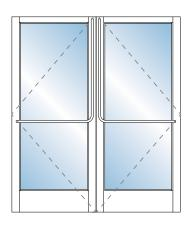
# FHC Aluminum<sup>®</sup> Luxe<sup>™</sup> Series Cladded Full Framed Doors

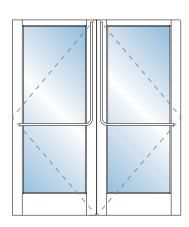
- LUXE™ Cladded Doors Support a Variety of FHC Hardware
- Interior and Exterior Application
- Mid-Rails Can Be Incorporated
- Job Specific Shop Drawing Available







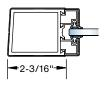


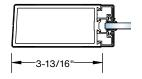


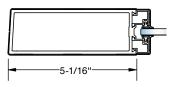
## 200 Series Narrow Stile

300 Series Medium Stile

**500 Series Wide Stile** 







### **Available Finishes**



BRUSHED

STAINLESS



STAINLESS



SATIN

BRASS





KYNAR<sup>®</sup> PAINT



POWDER

MANUFACTURING

DESIGNED & MANUFACTURED BY FRAMELESS HARDWARE COMPANY



FHC ALUMINUM\* LUXE\*\* SERIES CLADDED FULL FRAMED SINGLE DOOR

200 SERIES SINGLE DOOR	300 SERIES SINGLE DOOR	500 SERIES SINGLE DOOR	FINISH
LUX200BSC	LUX300BSC	LUX500BSC	Brushed Stainless
LUX200PSC	LUX300PSC	LUX500PSC	Polished Stainless
LUX200SBC	LUX300SBC	LUX500SBC	Satin Brass
LUX200PBC	LUX300PBC	LUX500PBC	Polished Brass
LUX200PTC	LUX300PTC	LUX500PTC	Powder Coat
LUX200KNC	LUX300KNC	LUX500KNC	Kynar®

Minimum order: 1 each.

#### FHC ALUMINUM® LUXE™ SERIES CLADDED FULL FRAMED PAIR OF DOORS

200 SERIES PAIR OF DOORS	300 SERIES PAIR OF DOORS	500 SERIES PAIR OF DOORS	FINISH
LUX220BSC	LUX320BSC	LUX520BSC	Brushed Stainless
LUX220PSC	LUX320PSC	LUX520PSC	Polished Stainless
LUX220SBC	LUX320SBC	LUX520SBC	Satin Brass
LUX220PBC	LUX320PBC	LUX520PBC	Polished Brass
LUX220PTC	LUX320PTC	LUX520PTC	Powder Coat
LUX220KNC	LUX320KNC	LUX520KNC	Kynar®

Minimum order: 1 each.

LIT0265 05:12.23